
Tradelink

National Promotion BELLA VISTA® BELLA VISTA BELLA V







Fully Frameless Shower Screen and Floor Grate Square Pattern package

Normal Price - COST

Frameless Shower 900 x 900mm + 800mm Shower Grate

\$570.00 ex GST

Frameless Shower 1200 x 900mm + 1100mm Shower Grate

\$586.36 ex GST

Promo Price - COST

Frameless Shower 900 x 900mm + 800mm Shower Grate

\$477.27 ex GST

Frameless Shower 1200 x 900mm + 1100mm Shower Grate

\$490.36 ex GST



BELLA VISTA SALENALE

Product Code / Short Description

Product Information

FSS/CFG 900

 900 x 900 Frameless Shower and 800mm Floor Grate.

FSS/CFG 1200

 1200 x 900mm Fully Frameless Shower and 1100mm Floor Grate.

Package options;

- 900 x 900mm Fully Frameless Shower Screen with 800mm Square Pattern Floor Grate.
- 1200 x 900mm Fully Frameless Shower Screen with 1100mm Square Pattern Floor Grate.

Fully Frameless Shower Screen information;

- Australian standard, toughened safety glass,
- Hinges, Square door knob, Top plate, Channel and Brackets supplied,
- Glass is 10mm thick and 2000mm high,
- Hinges & Hardware are solid brass / chrome plated,
- Fully packaged with cardboard and transportable on a pallet,
- Glass is polished on all external edges.

Square Pattern Floor Grate information;

- Unique design and easier for the tiler with 15mm height,
- Depth 80mm,
- 304 grade stainless steel (for bathroom use only),
- Low profile minimises packing out the tile to match the edge,
- Watermark approved screw on outlet 50mm,
- Can be used with puddle flange or smart pan.


*** Designed to suit Tile Floors ONLY. These will NOT fit a Shower Base.



Tradelink



National Promotion





Semi Frameless Shower Screen and Shower Base package

Normal Price - COST

Semi Frameless Shower 820 - 860mm
packaged with 900 x 900mm Shower Base

\$504.55 ex GST

Promo Price - COST

Semi Frameless Shower 820 - 860mm
packaged with 900 x 900mm Shower Base

\$463.09 ex GST



Product Code / Short Description

Product Information

SF/SB-900-GR

• 820 – 860mm Semi Frameless Shower and 900 x 900mm Shower Base.

Package options;

• 820 - 860mm Semi Frameless Shower Screen with 900 x 900mm Shower Base.

Semi Frameless Shower Screen information;

- Semi frameless shower screen (1950mm height),
- Adjustable from 820mm to 860mm on the front and return side,
- All 6mm clear safety glass,
- Can be mounted directly onto base or tiles,
- Frameless pivot door with square knob,
- Fully reversible for left or right hand entry,
- Magnetic safety closing strip on door,
- Square contemporary polished aluminum frame,
- 12 month warranty*

Shower Base information;

- SMC shower base 900 x 900mm
- Built in 304 grade stainless steel grate along the back of base,
- Self supporting base (stronger and more flexible then poly marble)
- Standard Australian 50mm screw on waste,
- Low profile 40mm with lip on 3 sides,
- Pre-determined fall from the front to the waste,
- 25 years warranty against straight line crack*




Tradelink

National Promotion BELLA VISTA® BELLA VISTA BELLA VISTA BELLA VISTA BELLA VISTA BELLA VISTA BELL







Sliding Fully Frameless Shower Screen and Floor Grate Square Pattern package

Normal Price - COST

Sliding Frameless Shower 1200 x 900mm + 1100mm Shower Grate \$920.18 ex GST

Promo Price - COST

\$703.64 ex GST Sliding Frameless Shower 1200 x 900mm + 1100mm Shower Grate



BELLA VISTA SALENALE

Product Code / Short Description

Product Information

SLD/CFG 1200

• 1200 x 900mm Sliding Fully Frameless Shower and 1100mm Floor Grate.

Package options;

• 1200 x 900mm Sliding Fully Frameless Shower Screen with 1100mm Square Pattern Floor Grate.

Sliding Fully Frameless Shower Screen information;

- Australian standard, toughened safety glass,
- Rollers, Adjustable top slider, Square door knob, Channel and Brackets supplied,
- Glass is 10mm thick and 2000mm high,
- Hinges & Hardware are solid brass / chrome plated,
- Fully packaged with cardboard and transportable on a pallet,
- Glass is polished on all external edges.

Square Pattern Floor Grate information;

- Unique design and easier for the tiler with 15mm height,
- Depth 80mm,
- 304 grade stainless steel (for bathroom use only),
- Low profile minimises packing out the tile to match the edge,
- Watermark approved screw on outlet 50mm,
- Can be used with puddle flange or smart pan.

*** Designed to suit Tile Floors ONLY. These will NOT fit a Shower Base.

